

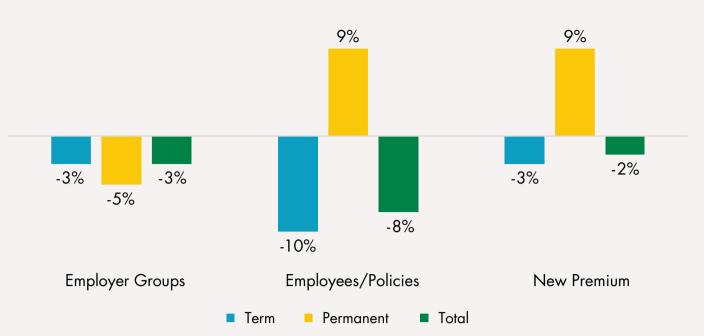
Mixed Results in First Quarter 2024 Workplace Benefits Sales



Life

Total workplace life insurance new premium reached nearly \$2 billion, down 2% from prior year results.

Workplace Life Insurance Sales

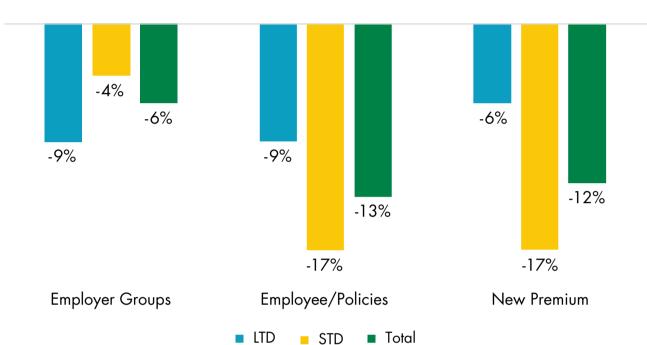


Permanent life insurance represents approximately 12% of the overall workplace insurance market.

Disability

Carriers wrote \$1.7 billion in total new annualized premium sales in the first quarter, a year-over-year decrease of 12%.

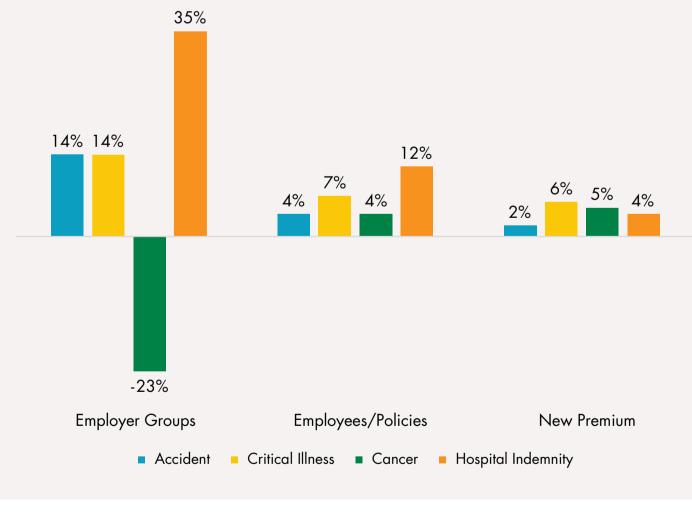
Workplace Disability Insurance Sales



Supplemental Health

U.S. workplace supplemental health product sales totaled over \$1.3 billion in new annualized premium, a 3% increase year over year.

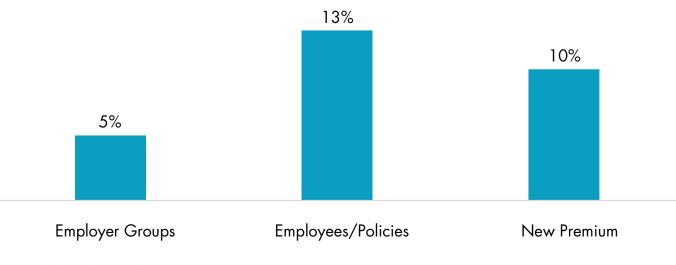
Workplace Supplemental Health Insurance Sales



Dental

Voluntary dental plans increased 4%, and accounted for 25% in new sales.

Workplace Dental Insurance Sales



Data excludes Delta Dental Association. Based on new subscribers.



Quarter-to-quarter percent change from prior year.

0651-2024 © 2024, LL Global, Inc. All rights reserved.